



California WIC Card Vendor Kickoff Session





WOMEN INFANTS & CHILDRE



Content Current as of November 16, 2018









Meeting Purpose

- Prepare California's WIC authorized vendors for the transition from paper food instruments to electronic benefit transfer (WIC EBT)
- Introduce the WIC Vendor Readiness Team that is working with vendors to ensure they have the necessary equipment and training to accept the new California WIC Card (WIC Card)
- Provide information on the types of vendor equipment available
- Share rollout details and when stores will be able to accept the WIC Card











Today's Agenda

- Introductions Meet the Team
- WIC Direct and the California WIC Card
- Get to Know the WIC Card / Benefits to Vendors
- Vendor Equipment / Processing a WIC Card Transaction



BREAK

- The Authorized Product List (APL) and Produce Mapping
- Fruits and Vegetables Purchases
- Troubleshooting at the Register
- Getting Ready
- WIC Card Rollout Schedule







Working Together

California WIC Card Vendor Readiness Team

California Department of Public Health WIC Division (CDPH/WIC) Vendor Management Branch <u>WICcard@cdph.ca.gov</u> (855) WIC-STOR | (855) 942-7867

Custom Data Processing (CDP) – INTEGRATED SYSTEMS

- Jim Chilcoat, Vendor Relationship Manager <u>Jim.Chilcoat@cdpehs.com</u> (502) 695-1999 (office) | (859) 779-5332 (cell)
- Jeane Fink, Retail Relationship Specialist <u>Jeane.Fink@cdpehs.com</u> (916) 943-1390 (office) | (916) 416-0352 (cell)



Fidelity Information Services, Inc. (FIS) – STAND-BESIDE SYSTEMS Fabiola Benavides, Project Manager, Government Solutions Fabiola.Benavides@fisglobal.com







Our Roles

FIS Government Solutions

- Certifies integrated cash register Facilitates the contracting, installation, and training of the systems and works with POS providers that support medium to Point of Sale (POS) devices for stand-beside vendors large chain stores
- Authors the POS vendor training Provides support to WIC vendors materials for stand-beside vendors
- Provides and maintains the WIC Provides a vendor help desk for equipment issues

CDP

and escalates issues to CDPH/WIC

processes WIC Card transactions

EBT host (WIC Direct) that











WIC EBT in California

- WIC EBT is an electronic benefit issuance system that replaces paper food instruments with a magnetic stripe card (similar to a personal debit card)
- California WIC participants will use the new WIC Card to buy WIC foods at WIC authorized vendors
- The WIC EBT system authorizes (or denies) purchases based on whether the foods are authorized and/or if the shopper has available WIC benefits













WIC EBT in California

Participants are issued the WIC Card at their WIC local agency.

WIC Card transactions do not require the cashier to verify a shopper's signature.

The WIC Card accesses only California WIC food benefits. Shoppers will continue to use other benefit cards to access benefits such as CalFresh.



FIS

CDP Inc.





WIC Direct

WIC Direct – the WIC EBT Host Processor

- Host processing system that will process California's WIC Card transactions
- Processes WIC EBT statewide for 27 WIC State Agencies and Indian Tribal Organizations
- Upcoming WIC EBT Implementations:
 - Nebraska Currently in Rollout Phase 6
 - Minnesota Pilot began October 29, 2018
 - Washington State Pilot begins February 2019
 - Alaska Pilot begins February 2019
 - California Pilot begins May 2019
 - Idaho Pilot begins June 2019













Getting to Know the WIC Card

0123 4567	CALIFORNIA WOMEN, INFANTS & CHILDREN 89001 2345
ll Track M	lag Stripe FPO
Do Not V	Write PIN On Card
For WIC Food Balance go to: www.myfa	mily.wic.ca.gov
Customer Service:	1-844-4MY-FAMILY or 1-844-469-3264
	ng WIC benefits is a crime. To report 21 or visit www.usda.gov/oig/hotline.htm
If this card is found, please return P.O. Box 290, Milwaukee, WI 5320	
This institution is an Equal Opportunity F	Provider.






- 16-digit magnetic stripe card (similar to a bank debit card)
- Can only be used to access California WIC food benefits
- Each WIC household has a single card that accesses all benefits for the family







Benefits to WIC Vendors



The WIC Card allows for flexibility and convenience

Improved shopping experience

No longer need to verify WIC shopper signature to WIC ID Folder – the system verifies the WIC Card and customer-entered PIN

No longer need to write the exact purchase price on food instruments

No longer need to check the date range on paper food instruments at the register

No longer need to manually verify the quantity and food items eligible for purchase













Benefits to WIC Vendors



Simplified transactions and settlement process

- Transaction results are known immediately the WIC EBT system validates available shopper WIC benefits and whether the food items are WIC authorized
- No more bank-rejected food instruments due to expired dates or exceeding the Maximum Allowable Department Reimbursement (MADR) rate
- Streamlined electronic settlement process









Two Ways to Process the WIC Card

Integrated Systems

- Processing is integrated in the ECR with other payment tenders (e.g., cash, credit cards)
- The store's existing in-lane hardware is used
- No dual scan/price entry is needed

Stand-Beside Systems

- Separate from other payment technology that is present in the checkout lane (WIC foods are transacted apart from non-WIC foods)
- Requires separate hardware
- Requires dual scan/price entry of WIC food items













Electronic Cash Registers (ECR)

- CDP has begun working with California WIC authorized vendors who will be using integrated POS systems
- Jim Chilcoat and Jeane Fink CDP Retailer Team
- Focus on helping vendors and their POS system providers get ready to process WIC Card transactions









Third Party Processors

CDP has processing agreements with the following Certified Third Party Processors (TPPs)

- First Data
- FiServ
- Vantiv/WorldPay













Steps to Successful Integrated Transactions

- Cashier scans all food items in the customer's basket. WIC shoppers are encouraged to separate WIC items from non-WIC items.
- Cashier presses a [TOTAL] key, and applies any coupons or discounts presented by the customer.
- Customer swipes their WIC Card first before any other forms of payment.
- Customer will be prompted to enter their PIN and press [ENTER] on the POS PIN pad.











Steps to Successful Integrated Transactions (continued)

- After the customer presses [ENTER], two slips will print. The cashier will hand both to the WIC shopper.
- The first slip is the Beginning Balances slip. It shows what WIC benefits that customer has on their WIC Card at the start of the transaction.
- The second slip is the Benefits Utilized slip. It shows what benefits are being redeemed in the transaction.



CALIFORN

The WIC shopper should review both slips before continuing the transaction.















Example Beginning Balances Slip

ST# 0000 OP# 0000000 TE# 00 TR# 00000
BEGINNING BALANCES
ACCOUNT # *************
Start: 07/01/2013, End: 07/31/2013
1.00 LB CHEESE
1.00 DOZEN EGGS-A OR AA LARGE/MED/SM
1.00 CTNR JUICE 64 OZ &/OR 16 OZ FR
36.00 OUNCE CEREAL
1.00 ITEM DRY BEANS 1 LB PKG
1.00 LB BREAD/TORTILLAS/RICE/OATM
10.00 VALUE FRUIT & VEGETABLES-CVB
2.00 GAL WHOLE MILK ONLY
1.00 QT WHOLE MILK ONLY QT

Example Food Balance Utilized Slip

WIC BENEFITS UTILIZED 1.00 CTNR JUICE 64 OZ &/OR 16 OZ 0007057075047 CTNR 2.17	FR
1.50 VALUE FRUIT & VEGETABLES-CVB 0000000004046 VALUE 0.50	
000000004046 VALUE 0.50 000000004046 VALUE 0.50	
1.00 GAL WHOLE MILK ONLY 0007874235186 GAL 2.90	



transaction











Steps to Successful Integrated Transactions (continued)

- The WIC shopper will be prompted to approve the WIC purchases by selecting "Yes" [ENTER] on the POS PIN pad
- If non-WIC items are also being purchased, the WIC shopper can pay with other tender types such as EBT (SNAP/CalFresh), debit, credit, or cash
- Once all items being purchased have been paid for, the register prints an Ending Balance and final purchase total receipt, which is given to the WIC shopper

Retailers	5800235	04/03/99	08:44:37 AM
BATCH 006	LANE 001	CASHIER	001
600649580	0002120		
WIC B	EGINNING BA	LANCE	
33.00QT	MILK	-	0100
33.00LB	WIC CHEESE		0200
33.00DOZ	EGGS	-	0300
33.000Z	WIC CEREAL		0500
33.00CAN	TUNA 6-6.5	OZ-WATER-	PACKED 0801
33.00CAN	FORMULA	-ALIMEN	TUM RT 1103
WIC	PURC	HASES	
1.00LB	WIC CHEESE	- 3	1
		0200	\$3.37 1
1.00LB	WIC CHEESE	-LOWFAT	2
		0201	\$3.37 2
WIC 000		TOTAL	\$6.74 001
WIC	NEW BA	LANCE	
33.00QT		-	0100
31.00LB	WIC CHEESE	- 1	0200
33.00DOZ	EGGS	-	0300
33.000Z	WIC CEREAL		0500
33.00CAN	TUNA 6-6.5	OZ-WATER-	PACKED 0800
33.00CAN	FORMULA	-AT.TMEN	TUN 27 1101











Completing WIC Transactions with Integrated Systems

- Items that were not paid for with WIC benefits will remain in the balance to be paid for with another tender type (SNAP/CalFresh, debit, credit, cash).
- ✤ A non-WIC balance will exist if the customer:
 - Has a mixed basket purchase that includes WIC and non-WIC items.
 - Selected an item that they incorrectly believed was WIC authorized. Items <u>must</u> be on the Authorized Product List (APL) to be purchased with WIC benefits.
 - Does not have enough WIC benefit(s) available to purchase all WIC items selected.













Stand-Beside Point of Sale (POS) Equipment

- Primarily used by vendors who already have SNAP/CalFresh standbeside POS devices or cash register systems that cannot be WIC EBT enabled
- FIS will be working with California WIC authorized vendors that want to obtain stand-beside POS equipment













Stand-Beside Point of Sale (POS) Equipment

- Vendors using stand-beside devices will receive a Merchant Agreement from FIS that needs to be completed and returned.
- After equipment is shipped to the vendor store, FIS will contact the store to conduct over-the-phone training on basic equipment functionality.
- Vendors using stand-beside devices will have access to ebtEDGE, and its vendor-focused portal that provides access to information about WIC Card transactions, settlement, and FAQs.









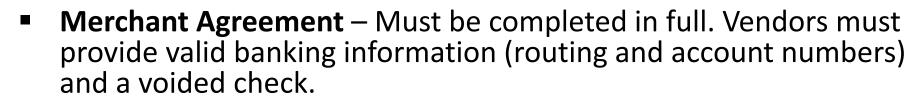
Stand-Beside POS Merchant Agreements

All vendors requesting stand-beside POS equipment will receive a Merchant Agreement packet directly from FIS.

The packet will contain:

 Cover Letter – Provides guidance on completing the Merchant Agreement and contact information to reach FIS Merchant Services if additional support is needed.

















Equipment Installation and Training

FIS will ship stand-beside POS devices to the vendor's physical store location

- Equipment will only be shipped after the vendor's Merchant Agreement has been received, validated and processed by FIS
- Vendors should complete and return the Merchant Agreement without delay
- FIS will coordinate remote telephone installation and training with the vendor after equipment delivery is confirmed
- The FIS Help Desk and website are available to provide support to stand-beside vendors

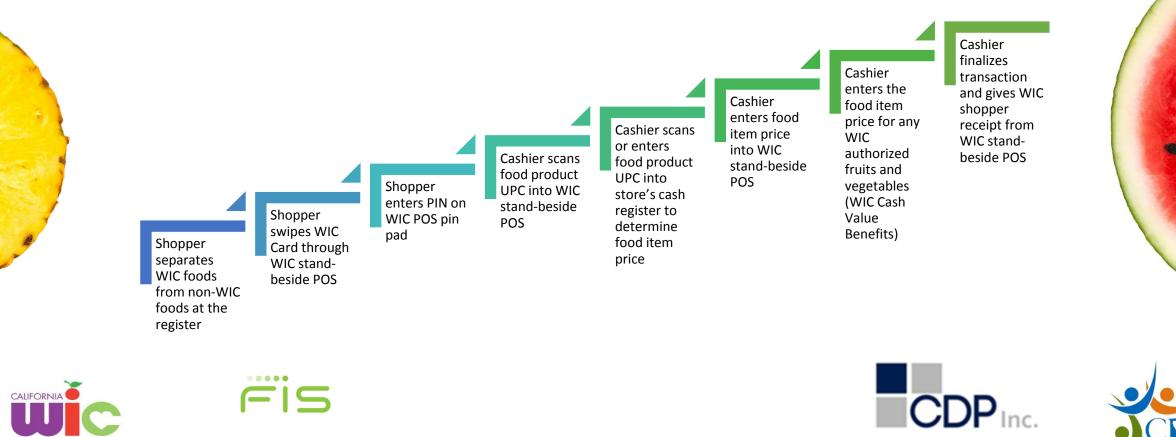








Steps to a Successful Stand-Beside Transaction









Authorized Product List (APL)



What is the APL?

- The WIC Authorized Food List (WAFL) is part of WIC Bulletin Regulations that lists food authorization requirements and specific authorized products by product name and/or brand, name, when applicable.
- The APL is an electronic data file managed by CDP of all Universal Product Codes (UPCs) and Price Look-Up (PLU) codes for foods authorized in the WAFL.
- A new APL is created every day and is available for download to vendors' electronic cash register/point of sale (ECR/POS) systems.
- The file is updated on a regular basis and all California WIC authorized vendors are required to maintain the most current version of the APL in their ECR/POS system.
- CDPH/WIC, CDP and FIS will share additional information on APL requirements, such as how to download and access the APL, in the next few months.









Food Categories and Subcategories

WIC Participants are assigned food benefits in the form of Food Categories and Sub-categories

Categories Include	Subcategories Include
 Cheese 	✓ Low-Fat Cheese
 Milk 	✓ Lactose-Free Milk
 Juice 	✓ Shelf-Stable Juice
 Fruits & Vegetables 	✓ Fresh Fruits
 Whole Grains 	✓ Whole Wheat Bread









Mapping Fresh Fruits and Vegetables





- Price Look-Up Codes (PLUs)
- Who Maps?
- When Do Stores Map?













Price Look-Up Codes (PLUs)

- PLU codes are a four- or five-digit number assigned to produce by the International Federation for Produce Standards (IFPS)
- PLUs are used to identify fresh produce and items sold loose or in bulk
- PLU codes are found on individual produce items in the form of small stickers, or printed labels on the packaging



















PLU Mapping matches store product numbers (UPC or PLU) to California's Authorized Product List (APL)



UPC for Red Delicious Apples





The IFPS PLU for Red Delicious Apples is #4168











Who Maps?



Integrated Systems

 Integrated systems that have been certified to transact the WIC Card have produce mapping/linking capabilities

Stand-Beside Systems

Produce mapping is built in to the stand-beside systems











Who Maps?

Larger Chain Stores

Mapping handled at corporate level.

Stores with a POS Provider

Produce mapping takes place at the store level.

Stand-Beside Systems

 WIC produce purchases are keyed in as the actual item price. All WIC authorized fresh fruits and vegetables are mapped to the generic PLU #4469.















Fruits and Vegetables Purchases

Cash Value Benefits | Split Tender Transactions

- Cash Value Benefits (CVB) allow WIC shoppers to purchase authorized fresh fruits and vegetables with their WIC benefits.
- WIC participants have a set CVB dollar amount per benefit period (e.g., \$10).
- Split Tender transactions are permitted when WIC shoppers use all of their CVB benefit and there is still a balance due remaining. Any remaining balance due may be paid for with another tender type or items can be put back.














Fruits and Vegetables Purchases

Cash Value Benefits | Split-Tender Example

- WIC shopper has **\$10 CVB** available
- Shopper selects:
- ✓ \$4 apples
- ✓ \$3 bagged spinach
- ✓ \$4 basket of strawberries

\$1 over available WIC CVB (may be paid with other tender type)















Refunds and Voids

Refunds and Voids

✤ WIC does not permit refunds.

- Voids may be completed within the transaction, however, the void must be done before the balance is at zero (\$0).
 - Example: The WIC Card tender is completed and there are non-WIC food items remaining in the total balance. The cashier can then void the WIC Card tender, which will then put the justpurchased WIC benefits back on the participant's available WIC benefits.












Troubleshooting at the Register

Troubleshooting Common Error Messages

Error Message	Reason	Recommended Action
Item Not Avail To Cardholder	Shopper does not have enough WIC food benefits available to purchase the food item	Remove item from WIC purchases. Customer may use other tender to purchase.
Not WIC Approved Invalid Card Item	Shopper is trying to use WIC food benefits to purchase an item that is not on the Authorized Product List (APL) -or- Product is new to the marketplace	Remove item from WIC purchases. Customer may select an alternate item that is WIC authorized or purchase with another form of tender.
	and has not been authorized by California WIC	CDPH/WIC is developing process to allow suggested new items be added to the APL.













Getting Ready













Getting Ready - Integrated Vendors

Equipment Certification Requirements

- WIC authorized vendors are required to use systems that have been certified by CDP to accept the WIC Card
- A certified system can be an integrated system that processes all tender types including the WIC Card or a stand-beside system that has been provided by FIS
- California WIC will accept WIC EBT certifications that have been completed by FIS/CDP in other states









Getting Ready - Integrated Vendors

Next Steps...What Integrated Vendors Should Be Doing Now

- Integrated systems that transact SNAP/CalFresh may not yet be enabled to accept the WIC Card
- Discuss your options with your system provider immediately
 - Is your system WIC EBT capable?
 - Has it been certified?
- If **NO**: Is there a development project underway?
- If YES:
 - Are you at the right software level?
 - Do you connect to a supported host?
 - Do you have supported PIN pads?













Next Steps...What Stand-Beside Vendors Should Be Doing Now

- Look for the Merchant Agreement to be mailed to your store address by FIS early next year
- Merchant Agreement must be received and processed by FIS before:
 - POS stand-beside equipment is configured and shipped to the vendor store location
 - FIS schedules a telephone appointment for installation and training for the POS stand-beside equipment















Getting Ready - Stand-Beside Vendors



Example FIS Merchant Agreement Envelope









WIC Card Rollout Schedule







PublicHealth





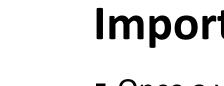


....

FIS



WIC Card Rollout Schedule



Important!

- Once a wave area goes live, there will be no new WIC paper food instruments issued by WIC local agencies that are part of that area
- It is anticipated that WIC paper food instruments will be in circulation until late 2020
- All WIC authorized vendors must continue to accept non-expired WIC paper food instruments from shoppers until notified otherwise by CDPH/WIC









What's Next?

WHEN do vendors need to be ready to accept the WIC Card?

Members of the Vendor Readiness Team will be in stores approximately four weeks prior to the Go Live date for live shopping

WHAT must vendors do to be ready to accept the WIC Card?

Make sure that you have certified equipment that is ready to transact WIC Card purchases

- <u>Stand-Beside Vendors</u>: Complete the Merchant Agreement and over-the-phone training with FIS
- Integrated Vendors: Ensure that you have completed all necessary updates and that your system has been certified by CDP











Reaching the Team



California WIC Card Vendor Readiness Team

California Department of Public Health WIC Division (CDPH/WIC)

Vendor Management Branch <u>WICcard@cdph.ca.gov</u> (855) WIC-STOR | (855) 942-7867

Custom Data Processing (CDP)

- Jim Chilcoat, Vendor Relationship Manager <u>Jim.Chilcoat@cdpehs.com</u> (502) 695-1999 (office) | (859) 779-5332 (cell)
- Jeane Fink, Retail Relationship Specialist <u>Jeane.Fink@cdpehs.com</u> (916) 943-1390 (office) | (916) 416-0352 (cell)



Fidelity Information Services, Inc. (FIS) Fabiola Benavides, Project Manager, Government Solutions <u>Fabiola.Benavides@fisglobal.com</u>













